

Uniblitz® NS25B

25mm Bi-Stable Optical Shutter

Overview

The Uniblitz NS25B is a 25mm-aperture bi-stable optical shutter utilizing our patented N-CAS® technology. The NS25B's simple design provides maximum clearance around the aperture, and a machined flat surface makes for its easy integration into virtually any system. The NS25B has an overall diameter of 2.250 inches, and an electronic synchronization is available. Bi-stable shutter devices, like the NS25B, require no power to hold the blades in either the open or closed state.

Key Features

- 25mm aperture
- Only two unique moving parts
- Can be configured for the <u>VED24</u>, <u>ED12DSS</u>, or <u>VDM1000</u> drivers
- RoHS Compliant
- Transfer time on opening:5.0 milliseconds
- Transfer time on closing:5.0 milliseconds

Specifications

Electrical Specifications

Coil resistance 6 OHMS ¹

Voltage to Open +10.7 VDC ²

Hold Voltage (Nominal) N/A

Mechanical Specifications

Weight Unhoused 40.0 g

Operating Temp. 0 - 80 °C

Max. Opening Bounce 15%

Max. Closing Bounce 5%

Max. Freq. of Operation ³ 5 Hz / 30 Hz

Number of Shutter Blades 5

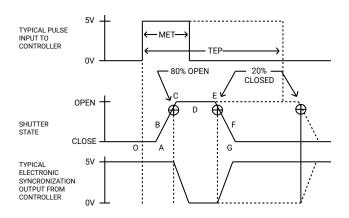


¹Two 12 ohm coils wired in parallel.

² Peak voltage as provided by the VED24 Driver.

³ (Continuous/Burst) Continuous frequency rating specified at shutter's minimum exposure pulse. Burst frequency rating specified for four (4) seconds maximum with one (1) minute minimum between bursts.

Shutter Timing Data



¹ Under no circumstances should any type of lubricant be applied to the shutter blade area. Lubricating the shutter blades will likely slow the shutter down and may eventually render it inoperable.

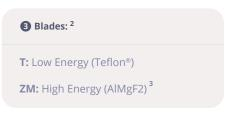
NS25B (w/ VDM1000 and "T" blades) ¹ Time (msec.)		msec.)
O - A	Delay time on opening after current applied	3.0
A - C	Transfer time on opening	5.0
O - C	Total opening time	8.0
C - E	Min. dwell time with min. input pulse	6.0
B - F	Min. equivalent exp. time	11.0
D - E	Delay on closing after current applied	3.0
E - G	Transfer time on closing	5.0
A - G	Total window time	16.0
MET	Min. exposure time	13.0
TEP	Typical exposure pulse	>13.0

Product Options

NS25B 2345-6-7

Ex: NS25B1T0L-EC-VED







5 Connector:
L: 18" Flying Leads
Leave blank for 5-pin Switchcraft® connector with 6" harness

EC: Included

Leave blank if not required

Driver Compatibility:

ED: ED12DSS compatibility

VED: VED24 compatibility

Leave blank for VDM1000 compatibility

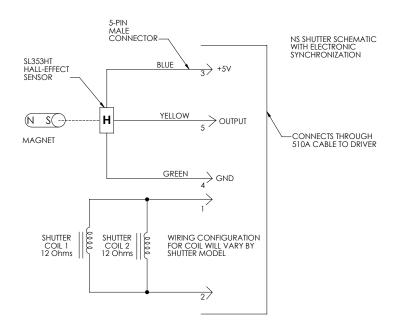
² Other blade coating options may be available by special order.

³ Input side only; Teflon® coating is on opposite side to protect shutter blade surface. Light source must be input to the reflective side only.

Uniblitz® NS25B

Electronic Sync.

The synchronization system for NS shutter devices incorporates a small magnet mounted to the driving mechanism and a Hall effect sensor. When the device achieves approximately 80% of full open, the magnet causes the Hall effect sensor to change state, producing a signal to indicate that the shutter has switched to the active state. Shown to the left is the NS series shutter schematic which incorporates the electronic synchronization system. There is no connection to the designated synchronization pins when an electronic sync. is not selected.





Uniblitz® NS25B Technical Drawings

Shutter Layout

