





# INTELLIGENT PLASMA EMISSION DETECTOR SYSTEM FOR GAS CHROMATOGRAPH



This microprocessor based plasma emission detector system gives all the tools to the GC integrator, manufacturer and user to integrate a plug and play detection system. With its customable configuration capability, a detector has never been so intelligent.


### **IN A GLANCE:**

- Argon or helium carrier gas
- No dead volume design
- All in one detector by replacing existing technologies commonly used
- Selective and non-selective configuration
- Analog or digital interface
- Wide range of applications
- Easy to interface with any GC and analyzer design
- PPB to % detection
- Very stable signal
- Maintenance free
- Fast installation and tune up
- Configuration software
- Possibility of customable protocol to control the device
- Detect organic and inorganic compounds, permanent gases and noble gases (including Ne)

#### **DOPING AGENT INJECTOR TEMPERATURE CONTROLLED**

By controlling the temperature of the doping agent injection device, better stability of the measurement is achieved. The temperature is controlled by the PlasmaDetek controller and can be adjusted for the specific application. The use of different doping agents is application dependant is part of the selectivity mode.





# **SELECTIVE AND NON-SELECTIVE CONFIGURATION**

The selectivity mode simplifies the chromatography and can be configured for specific application.

# Conventional ionization detector



#### PED DESIGN WITH NO DEAD VOLUME

The PlasmaDetek design avoids the creation of phantom peaks that occurs in conventional ionization detector. Its unique design made of a monolitic quartz makes the detector dead volume free. It is not affected by pressure or flow swings.

#### **Plasmadetek**



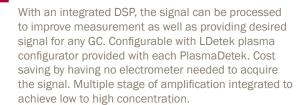








#### MICROPROCESSOR BASED CONTROLLER



# 2 ANALOG OUTPUTS AS STANDARD

Both analog output can be used in parallel to interface with the desired signal acquisition system. Coaxial cables are provided with detector.



#### **SERIAL INTERFACE**

USB and RS-232 connection are available to provide digital signal and avoid analog interface. Custom digital communication can also be implemented to communicate and configure the PlasmaDetek from your own system.

## **ETHERNET PORT**

Connect the PlasmaDetek to your network to communicate with the device.





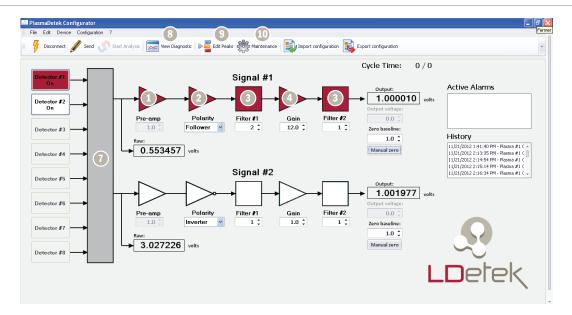




#### **SPECIFICATIONS:**

CARRIER GAS	Argon and Helium
POWER	80 to 240 VAC, 50-60 Hz
GAS CONNECTIONS	1/16" (can be customized)
OPERATION OUTLET PRESSURE	Atmospheric or Vacuum
OPERATING TEMPERATURE	10°C to 50°C (in stable environment)
FILTER	10u SS particle filter on the gas inlet
DETECTOR SIGNAL OUTPUT CONNECTION	BNC Coaxial type (can be customized)
POWER CONSUMPTION	Max 10 Watts

#### **PLASMADETEK CONFIGURATOR:**



- Adjust the amplification directly on the source light of the plasma to change the measurement scale of the detector.

  PPB to % application can be achieved with the same detector.
- SIGNAL POLARITY: negative peaks can now be inverted to get positive peaks.
- 3 FILTERING: Digital filtering can be applied to improve signal provided to the GC.
- **GAIN:** adjust the gain of the signal for the specific measurement.
- **OUTPUT VOLTAGE:** set the output voltage scale that fits to the GC signal acquisition system.
- 6 **ZERO BASELINE:** set and perform zero baseline directly in the detector.
- Connect up to 8 detector to the same plasma controller.
- 8 **DIAGNOSTIC TOOL:** Graphic tool to trend the raw or the output voltage.
- 9 **PEAK TABLE:** edit a peak event table to change all possible parameters at specific time analysis can be started manually or by digitally and the detector will follow your specific configuration.
- Maintenance menu: all tools to troubleshot the detector is provided.



271 St-Alphonse Sud, Thetford Mines, (Qc), Canada, G6G 3V7 Phone: 418 755-1319 • Fax: 418 755-1329 • info@ldetek.com