



### SR30-M2-D1

Digital Class A (secondary standard) pyranometer with heating and tilt sensor

- The best Hukseflux pyranometer, and the standard for PV system performance monitoring; the first pyranometer compliant in its standard configuration with the IEC 61724-1 requirements
- Heated for best data availability: RVH<sup>TM</sup> technology outperforms traditional pyranometer ventilation
- Low total cost of ownership: supported by a worldwide calibration organisation
- Spectrally flat: WMO compliant, also suitable for Plane of Array, diffuse, and albedo measurement



**Figure 1** SR30-M2-D1 spectrally flat Class A pyranometer with heating, internal ventilation and tilt sensor.



**Figure 2** To reduce total cost of ownership: make use of the worldwide Hukseflux calibration organisation.

#### Introduction

Welcome to the next level in solar radiation monitoring! The all-digital heated SR30-M2-D1 offers the highest accuracy and highest data availability: using Recirculating Ventilation and Heating (RVH™) technology, SR30 outperforms pyranometers equipped with traditional ventilation systems. SR30 is the ideal instrument for use in PV system performance monitoring and meteorological networks. It measures the solar radiation received by a plane surface, in W/m<sup>2</sup>, from a 180 ° field of view angle. SR30 is an ISO 9060 spectrally flat Class A (previously "secondary standard") pyranometer. It is employed where the highest measurement accuracy is required. SR30-M2-D1 offers improved electronics over its predecessor SR30-D1.

Copyright by Hukseflux. Version 2205. We reserve the right to change specifications without prior notice Page 1/6. For Hukseflux Thermal Sensors go to www.hukseflux.com or e-mail us: info@hukseflux.com



SR30-M2-D1 offers several advantages over competing pyranometers:

## PV System performance monitoring: IEC 61724-1 Class A compliant

SR30 complies, without the need for additional accessories, with IEC requirements. It includes heating for dew and frost mitigation.

#### Low total cost of ownership

Customers prefer Hukseflux pyranometers for their unsurpassed measurement accuracy and their lowest total cost of ownership. Total costs are mainly determined by costs of installation, on-site inspections, servicing and calibration:

- pyranometers must be calibrated every 2
  years. Such recalibration is considered good
  practice for any measuring instrument and is
  required by ISO, IEC and WMO standards
  covering PV system performance and
  meteorological monitoring. Cost of
  recalibration however can be high. Hukseflux'
  worldwide calibration network will help you
  reduce these costs. Learn more about
  Hukseflux pyranometer calibration services
- low demand on infrastructure: SR30's RVH<sup>™</sup> requires less than 3 W power, compared to 10 W for traditional ventilation systems
- reduction of unnecessary on-site inspection by remote diagnostics

# Spectrally flat as required for albedo and PV monitoring

The new ISO 9060:2018 version defines pyranometer classes A, B and C. The standard also adds a new subclass, called "spectrally flat". The vast majority of users needs to use instruments of the spectrally flat subclass; only spectrally flat instruments measure with high accuracy, also when a cloud obscures the sun, or when the irradiance includes reflected radiation. These situations occur for example when you measure Global Horizontal Irradiance (GHI) under partly or fully cloudy skies, when you measure Plane of Array (POA), albedo or netradiation. Normal instruments, just of class A, B or C, and not spectrally flat, only measure accurately under clear sunny skies. Using "spectrally flat" instruments is essential because this ensures:

 you can measure accurately not only horizontally under clear-blue-sky, but also general GHI, POA, albedo and net radiation

- you comply with WMO requirements
- you can use the normal standardised ISO and WMO calibration procedures
- you can also measure separately the diffuse component only (creating a diffusometer) with a shadow ring or shading ball, using the same instrument model
- you can perform uncertainty evaluations with negligible (zero) spectral errors

#### Heated for high data availability

High data availability is attained by heating of the outer dome using ventilation between the inner and outer dome. This space forms a closed circuit together with the instrument body; ventilated air is not in contact with ambient air.  $RVH^{TM}$  - Recirculating Ventilation and Heating - technology, developed by Hukseflux, suppresses dew and frost deposition and is as effective as traditional ventilation systems, without the maintenance hassle and large footprint.

- low power consumption: SR30-M2-D1 requires less than 3 W, compared to 10 W for traditional ventilation systems
- low maintenance: SR30-M2-D1 does not require filter cleaning



**Figure 3** Heated to counter frost and dew deposition: clear difference between a non-heated pyranometer (back) and SR30 with RVH<sup>™</sup> technology (front).

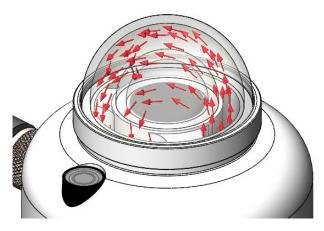
The dome of SR30 pyranometer is heated by ventilating the area between the inner and outer dome. RVH $^{\text{TM}}$  is much more efficient than traditional ventilation, where most of the heat is carried away with the ventilation air.

Copyright by Hukseflux. Version 2205. We reserve the right to change specifications without prior notice Page 2/6. For Hukseflux Thermal Sensors go to www.hukseflux.com or e-mail us: info@hukseflux.com



Recirculating ventilation is as effective in suppressing dew and frost deposition at less than 3 W as traditional ventilation is at 10 W. RVH<sup>TM</sup> technology keeps domes and sensor in perfect thermal equilibrium, which also leads to a reduction of zero offsets.

and is tested and temperature compensated between -30 and + 50  $^{\circ}$ C.



**Figure 4** Heating, how it's done: recirculating ventilation and heating between the inner- and outer dome forming a closed circuit with the body is much more power efficient than traditional ventilation systems.



**Figure 5** SR30-M2-D1 includes a digital tilt angle measurement, very practical for remote checks of instrument orientation. The image shows two SR30's in PV system monitoring, one measuring in Plane of Array (POA).

#### Tilt angle measurement included

SR30 includes a tilt sensor. This is very practical for remote checks of instrument condition or to monitor PV systems with solar trackers. The sensor measures with high accuracy, within 1  $^{\circ}$ ,

#### Environmental impact

We analysed the environmental impact of SR30 by comparison to its closest competitors; externally ventilated pyranometers such as SR20 + VU01. SR30's impact is significantly lower due to:

- lower power consumption during use
- lower transport volume

Take a look at our analysis.

#### Remote sensor diagnostics

Besides solar radiation, SR30 outputs sensor diagnostics, including:

- tilt angle
- internal ventilator speed (RPM)
- internal humidity
- heater current

Remote diagnostics permits real-time status monitoring, reducing the need for (un)scheduled field inspections.

#### Liabilities covered: test certificates

As required by ISO 9060 for Class A classification, each SR30 is supplied with test results:

- sensitivity
- directional response
- temperature response
- tilt angle measurement

#### Diffuse radiation measurement

With its outstanding zero offset and spectrally flat specifications, SR30 is also the instrument of choice for high-accuracy diffuse radiation measurement.

#### Operation in low power mode

Heater and ventilation may be remotely switched on and off; operation at < 0.1 W is possible by switching both the internal ventilator and heater off. Although zero offset will then increase slightly, overall performance will still comply with the Class A classification.



#### Suggested use

- PV system performance monitoring
- scientific meteorological observations

#### SR30 design

SR30 pyranometer employs a state-of-the-art thermopile sensor with black coated surface, two domes and an anodised aluminium body. It offers a digital output via Modbus RTU over 2-wire RS-485. The pyranometer dome is heated by ventilating the area between the inner and outer dome using RVH<sup>™</sup> - Recirculating Ventilation and Heating - technology.

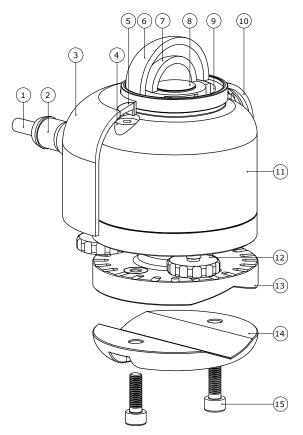


Figure 6 Overview of SR30: (1) cable, (2) connector, (3) sun screen, (4) bubble level, (5) bubble level window, (6) outer dome, (7) inner dome, (8) thermal sensor with black coating, (9) internal ventilation vents, (10) quick release system of sun screen, (11) instrument body, (12) levelling feet, (13) optional spring-loaded levelling mount, (14) optional tube mount, (15) screws included with tube mount.

#### Improved electronics

SR30-M2-D1 offers improved electronics design over its predecessor SR30-D1.

#### New Hukseflux Sensor Manager software

For communication between a PC and SR30, new Sensor Manager software can be downloaded. It (version v2021 or higher) allows the user to plot

SR30-M2-D1	specifications

Measurand hemispherical solar radiation

ISO classification

ISO 9060:1990

ISO 9060:2018 spectrally flat Class A

pyranometer secondary standard

pyranometer WMO performance level high quality pyranometer

IEC 61724-1 compliance meets Class A

PV monitoring system

requirements

Calibration uncertainty

Standard operating mode

< 1.2 % (k = 2)Measurand sensor tilt angle

Tilt measurement uncertainty  $\pm$  1  $^{\circ}$  (0 to 90  $^{\circ}$  tilt, -30 to

+ 50 °C)

Heating included Ventilation included

Technology employed Recirculating Ventilation

and Heating (RVH ™) heated and ventilated < 3 W at 12 VDC

Power consumption Zero offset a  $< 2 W/m^{2}$ Calibration traceability to WRR

Calibration certificate included, content limited

according to ISO/IEC 17025- 7.8.1.3. 285 to 3000 x 10<sup>-9</sup> m

Spectral range Rated operating temperature -40 to +80 °C

range

Temperature response Temperature response test

of individual instrument Directional response test of individual instrument

Tilt sensor test of individual instrument Standard cable length Rated operating voltage

range

<± 0.4 % (-30 to +50 °C)

report included

report included to 95 °

report included (0 to 90  $^{\circ}$ tilt, -30 to +50 °C) 5 m (see options) 8 to 30 VDC

#### Optional operation in low power mode

Operating condition heater and ventilator [OFF] Zero offset a 5 W/m<sup>2</sup> (unventilated) < 0.1 W at 12 VDC Power consumption

#### Digital communication

Digital output - irradiance in W/m<sup>2</sup>

> - instrument body temperature in °C - tilt angle in °

- internal humidity in % - ventilator speed in RPM

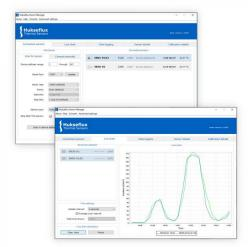
Communication protocol Modbus Transmission mode **RTU** 

Hardware interface 2-wire (half duplex)

RS-485



and export data, and change the SR30-M2-D1 Modbus address and communication settings. Also, the digital outputs may be viewed for sensor diagnostics.



**Figure 7** Improved Sensor Manager software allows the user to change the Modbus address and communication settings.

#### **Options**

- spring-loaded levelling; a practical mount for easy mounting, levelling and instrument exchange on flat surfaces
- tube levelling mount with set of bolts
- longer cable; 10 and 20 metres
- calibration certificate including name and contact information of the customer



**Figure 8** Optional spring-loaded levelling and tube mount for SR30.



**Figure 9** *PMF01* pyranometer mounting fixture can be used for easy installation of a pyranometer in Plane of Array for PV system performance monitoring.

#### Levelling mounts

There are several mounting options available for SR30. They allow for simplified mounting, levelling and instrument exchange on a flat surface or a tube.

#### See also

- SRA30 albedometer consisting of two SR30's
- SR05, an economical solution often used for monitoring small scale PV systems
- PMF series mounting fixtures
- consult our pyranometer selection guide
- introduction of SR30 on our YouTube channel
- environmental impact analysis of SR30
- why ventilate and heat pyranometers
- view our complete range of solar sensors

#### **About Hukseflux**

Hukseflux is the leading expert in measurement of energy transfer. We design and manufacture sensors and measuring systems that support the energy transition. We are market leaders in solar radiation- and heat flux measurement. Hukseflux products and services are offered worldwide via our office in Delft, the Netherlands and local distributors.

Are you interested in this product? E-mail us at: info@hukseflux.com





### SR30 digital Class A (secondary standard) pyranometer with heating and tilt sensor

This overview summarises the main features and benefits of SR30-M2-D1. Customers prefer Hukseflux pyranometers for their unsurpassed measurement accuracy and their lowest total cost of ownership.



#### **Best compliance with standards**

- first pyranometer to comply with IEC 61724-1 Class A requirements
- heated domes, Recirculating Ventilation and Heating (RVH™) technology
- tilt measurement

#### **Best paperwork**

- all ISO required reports with every individual sensor
  - $\bullet$  temperature response testing -30 to 50  $^{\circ}\text{C}$ 
    - full directional response testing to 95°
  - tilt sensor testing (0 to 90° tilt, -30 to + 50 °C)





#### Best accuracy and data availability

- spectrally flat
- suppresses dew and frost deposition
- lowest zero offsets
- no external ventilator required
- low power consumption

#### **Best diagnostics**

- · tilt angle
- humidity
- temperature
- ventilator speed (RPM)





#### Best tilt sensor and levelling

- remote check using on-board tilt sensor
- window for visible bubble level
- with optional spring-loaded levelling mount
- easy mounting, levelling and instrument exchange

#### Lowest total cost of ownership

- efficient worldwide calibration support
- ISO/IEC 17025 calibration available
  - · fast servicing organisation
  - local stock of spare parts

